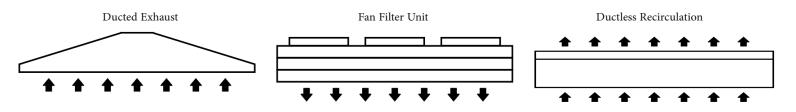
## **X-Pro II Configuration**

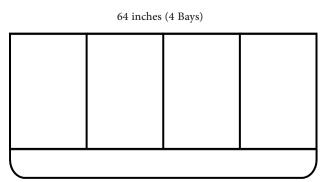




## CHOOSE TOP




### CHOOSE WIDTH






## CHOOSE TOOLS

#### 1 Bay Tools



Apogee<sup>®</sup> Spin Coater Apogee<sup>®</sup> Developer/Cleaner Apogee<sup>®</sup> Bake Plate 1 Bay Workspace<sup>\*</sup> DI Sink

#### 2 Bay Tools



Apogee<sup>®</sup> 450 Spin Coater Apogee<sup>®</sup> 450 Developer/Cleaner Apogee<sup>®</sup> 300 Bake Plate 2 Bay Workspace<sup>\*</sup>

36 inches (2 Bays)

\*Workspaces are prepared for future equipment installations

# X-Pro II Configuration





## OPTIONAL SAFETY PACKAGE

- Automatic shutdown of the workstation in case of a fault
- Alarm prevents workstation startup until the fault is resolved
- Reset button and indicator provided when systems are fault-free
- Audible alarm with mute option and visual indicators
- Dry contact output for seamless integration with external devices
- Choose up to four available sensors:
  - -Left Containment Leak Sensor
  - -Chemcial Drawer Leak Sensor
  - -Right Containment Leak Sensor
  - -Exhaust Leak Sensor
  - -3 Leak Sensors (linked into 1 alarm)
  - -Overtemp Sensor (can be used in exhaust)
  - -N2/CDA Flow Rate Sensor
  - -External Sensor (24VDC contact)
  - -No Senor

## MOST COMMON SELECTION

-Left Containment Leak Sensor
-Chemcial Drawer Leak Sensor
-Right Containment Leak Sensor
-Exhaust Leak Sensor



۵.

costeffectiveequipment.com (573) 466-4300